

# Federal Aviation Administration (FAA) Overall Airport Concessionaire Disadvantage Business Enterprise (ACDBE) Goal-Setting Methodology

## Fiscal Federal Years (FFY) 2024-2026 Goal Period

Submitted in fulfillment of: Title 49 Code of Federal Regulations Part 26 SJC >> SAN JOSE MINETA INTERNATIONAL AIRPORT Triennial ACDBE Goal Methodology for FFY 2024-2026

Cont	ents				
1 Int	troduction	3			
1.1	Market Area	3			
2 AC	CDBE GOAL METHODOLOGY FOR NON-CAR RENTAL CONCESSIONS FOR FFYs 2024-2026	3			
2.1	Current Non-Car Rental Concessions	3			
2.1	Step 1: Determination of the Base Figure	4			
2.2	Step 2: Adjusting the Base Figure	. 5			
Hi	storical Non-Car Rental ACDBE Participation	5			
Di	sparity Studies	6			
Ot	her Considerations	6			
2.3	ACDBE Triennial Goal for Non-Car Rental Concessions FFY 2024-2026	6			
2.4	Race Neutral Measures	7			
3 AC	CDBE GOAL METHODOLOGY FOR CAR RENTAL CONCESSIONS FOR FFYs 2024-2026	7			
3.1	Current Car Rental Concessionaires	. 7			
3.2	Step 1: Determination of Base Figure	7			
3.3	Step 2: Adjusting the Base Figure	8			
Hi	storical ACDBE Participation	8			
Di	sparity Studies	9			
Ot	her Considerations	. 9			
3.4	ACDBE TRIENNIAL GOAL FOR CAR RENTAL CONCESSIONS FFY 2024-2026	9			
3.5	Race -Neutral Measures	9			
4 Pu	blic Participation	10			
ATTACH	HMENT 1: Website Notification	11			
Attachr	Attachment 2: Sample E-Blast				
Attachr	Attachment 3: Consultative Process Summary14				
ATttach	ATttachment 4: Webinar Presentation18				

#### 1 INTRODUCTION

The San Jose Mineta International Airport (Airport), as a recipient of federal funds, is required under 49 Code of Federal Regulations (CFR) Part 23 to establish an Airport Concessionaire Disadvantaged Business Enterprise (ACDBE) program. Under these regulations, recipient airports are required to establish goals for ACDBE participation in airport concessionaire opportunities if concessionaire revenues annually exceed prescribed amounts. The goals are determined for a three (3) year period on a triennial basis. The following sections detail the methodologies used to determine ACDBE participation goals for car rental concessionaires and non-car rental concessionaires. The methodology for setting each goal includes a determination of a base figure, followed by an adjustment to that base figure, and recognition of several factors.

#### 1.1 Market Area

The Airport's market area is the geographical area in which the substantial majority of firms which seek to do concessions business with the Airport and in which the firms receive a substantial majority of concessions related revenues are located. The Airport has defined their market area as the State of California.

#### 2 ACDBE GOAL METHODOLOGY FOR NON-CAR RENTAL CONCESSIONS FOR FFYS 2024-2026

Based on historical data, the Airport annually has non-car rental concession revenues greater than \$200,000. Because revenues exceed this amount, according to Part 23, the Airport must establish a goal for non-car rental ACDBE participation. The goal is intended to cover the three (3) year period for Federal Fiscal Years (FFYs) 2024-2026. The following subsections outline the methodology used to determine the goal for non-car rental ACDBE participation.

#### 2.1 Current Non-Car Rental Concessions

Currently the Airport has contracts with nineteen (19) non-car rental concessionaires. These include retail and food & beverage. The concessionaire categories are listed below in Table 1 with fiscal year gross receipts. The Airport's current gross receipts for non-car rental concessionaires exceeds \$200,000 as shown in Table 1 below.

	<b>Gross Receipts for</b>
Non-Car Rental Concessionaire	FFY 2022
Host (Food and Beverage)	\$23,511,466
AMS-SJC Joint Venture with JR Lester	\$17,464,489
WDFG NA (World Duty Free Goods)	\$418,166
SSP America Inc. (Food and Beverage)	\$10,826,080
PRI Provenzano Resources	\$536,983
Alclear	\$12,530,060
ALD Development Corp (both locations)	\$3,664,275
Drop Water (was listed as part of canteen but	\$12,700
they are their own company)	
Clear Channel Advertising	\$7,014,870
Certified Folder	\$47,413
ReadyCARD	\$13,633
Smarte Carte-Luggage Carts	\$242,641
Smarte Carte-Massage Chairs	\$140,077
Bank of America	\$0
Commpass Group USA, Inc DBA Canteen	\$61,928
Prepango, LLC	\$7,481
SecurityPoint Media, LLC	\$162,000
Total	\$76,654,262

Table 1

Source: San Jose Mineta International Airport Accounting

#### 2.1 Step 1: Determination of the Base Figure

To establish the Base Figure of the relative availability of ACDBEs to all comparable firms (ACDBEs and non-ACDBEs) available to bid or propose on concessions, the Airport followed one of the five prescribed federal goal-setting methodologies in accordance with the 49 CFR Part 23 regulations. This was accomplished by accessing the California Unified Certification Directory of Certified ACDBE Firms and the 2020 U.S. Census Bureau County Business Patterns Database. Comparisons were made within the Airport market area and by the specified industries and types of businesses identified in Table 2.

Table 2 represents the projected gross receipts for each concessionaire type for Federal Fiscal Years 2024-2026. Table 2 also shows the concessionaire type weighting. This percentage is the amount of each concessionaire type divided by the total projected gross receipts for FFY 2024-2026.

NAICS Code	Concessionaire Type	Projection of Gross Receipts for FFY 2024-2026	% by Concessionaire Type
451212	News dealers and newsstands	\$19,611,091	7.7%
453220	Gift, novelty, and souvenir stores	\$18,609,753	7.3%
454210	Vending machine operators	\$304,806	0.1%
488119	Other airport operations	\$19,945,519	7.8%
488190	Other support activities for air transportation	\$19,945,519	7.8%
541850	Outdoor advertising	\$22,332,730	8.7%
541890	Other services related to advertising	\$515,748	0.2%
722310	Food service contractors	\$30,902,490	12.1%
722410	Drinking places (alcoholic beverages)	\$11,833,093	4.6%
722511	Full-service restaurants	\$32,111,375	12.5%
722513	Limited-service restaurants	\$16,397,691	6.4%
722515	Snack and nonalcoholic beverage bars	\$49,992,087	19.5%
812199	Other personal care services	\$13,482,459	5.3%
Total		\$255,984,360	100.00%

Table 2

Source: San Jose Mineta International Airport Accounting

To determine the base figure for the relative availability of ACDBEs within the market area, the Airport calculated the ratio of ready, willing and able ACDBE firms to all firms (ACDBEs and non-ACDBEs) located in the market area for each of the concessionaire types.

```
\sum_{\text{Number of Ready, Willing, and Able ACDBEs}}_{\text{Number of All Available Firms}} X \quad \text{Concessionaire Type \%} = \text{ACDBE Relative Availability}
```

- For the numerator: California Unified Certification Program Directory of Certified ACDBE Firms
- For the denominator: 2020 U.S. Census Bureau's County Business Pattern (CBP) Database

The Base Figure resulting from this weighted calculation is shown in Table 3 below.

		Table 5				
Concessionaire Type	NAICS Code	<b>ACDBE</b> s <sup>1</sup>	All Firms²	ACDBE Relative Availability <sup>3</sup>	Weighting % <sup>4</sup>	Adjusted Base Figure
News dealers and newsstands	451212	38	79	48.1%	7.7%	3.7%
Gift, novelty, and souvenir stores	453220	73	2,042	3.6%	7.3%	0.3%
Vending machine operators	454210	8	239	3.3%	0.1%	0.0%
Other airport operations	488119	4	186	2.2%	7.8%	0.2%
Other support activities for air transportation	488190	1	432	0.2%	7.8%	0.0%
Outdoor advertising	541850	7	277	2.5%	8.7%	0.2%
Other services related to advertising	541890	7	782	0.9%	0.2%	0.0%
Food service contractors	722310	44	2,504	1.8%	12.1%	0.2%
Drinking places (alcoholic beverages)	722410	18	3,166	0.6%	4.6%	0.0%
Full-service restaurants	722511	47	31,036	0.2%	12.5%	0.0%
Limited-service restaurants	722513	67	31,771	0.2%	6.4%	0.0%
Snack and nonalcoholic beverage bars	722515	32	11,707	0.3%	19.5%	0.1%
Other personal care services	812199	6	2,884	0.2%	5.3%	0.0%
Total ACDBE Goal Figure			3	<u>.</u>	<u>.</u>	4.7%

#### Table 3

#### 2.2 Step 2: Adjusting the Base Figure

Upon establishing the Base Figure, the Airport reviewed and assessed other known evidence potentially impacting the relative availability of ACDBEs within the market area, in accordance with prescribed narrow tailoring provisions set forth under 49 CFR Part 23.51 Step 2 ACDBE Goal Adjustment guidelines.

#### Historical Non-Car Rental ACDBE Participation

Past ACDBE participation attainment provides demonstratable evidence of ACDBE availability and capacity to perform on the Airport's non-car rental concessions. Table 4 shows the ACDBE participation achieved on non-car rental concessionaires for the last three (3) federal fiscal years.

<sup>&</sup>lt;sup>1</sup> Total ACDBEs located in the market area from the California Unified Certification Program (CUCP) database.

<sup>&</sup>lt;sup>2</sup> 2020 U.S. Census Bureau County Business Pattern Database.

<sup>&</sup>lt;sup>3</sup> Percent of Estimated Revenues by Concessionaire Type (Table 2).

<sup>&</sup>lt;sup>4</sup> Base Figure = (ACDBE/All Firms) x weighting

Table 4			
_	Non-Car Rental ACDBE Goals	Non-Car Rental ACDBE Participation	
FFY 2020	10.64%	16.07%	
FFY 2021	10.10%	8.19%	
FFY 2022	10.10%	10.74%	
	ACDBE Participation E Last Three (3) Years	10.74%	

Source: Overall ACDBE Triennial Goal Methodologies for FFY 2018-2020 and FFY 2021-2023 and Uniform Reports for FFY 2020-2022.

To arrive at an overall goal, the Airport added the Step 1 ACDBE Base Figure with the Step 2 Adjustment Figure and then averaged the total.

Non-Car Rental ACDBE Base	+	Non-Car Rental Median ACDBE Participation Within the Last	÷ 2	=	Non-Car Rental
Figure		Three (3) Years			ACDBE Triennial Goal
(4.7%)		(10.74%)			(7.7%)

#### **Disparity Studies**

The Airport has not conducted a Disparity Study nor are they aware of any relevant studies of a similar size and location. Therefore, no adjustment was made to the base figure based on disparity study data.

#### **Other Considerations**

The Airport is not aware of any other factors or adverse considerations that would have a material effect on ACDBE availability within the Airport marketplace or on ACDBE's ability to participate (meeting bonding, insurance and financial requirements) in the Airport's FAA-assisted contracting program. Therefore, no further consideration toward a goal adjustment was made. The Airport will continue to explore and consider all available evidence that materially would affect the opportunities for ACDBEs to form, grow, and compete in the Airport's concessionaire program.

#### 2.3 ACDBE Triennial Goal for Non-Car Rental Concessions FFY 2024-2026

The Airport Non-Car Rental ACDBE Triennial Goal for FFY 2024-2026 is 7.7%.

The Airport must project the amount of the goal that will be met with both race-conscious and race-neutral means. The Airport operates a strictly race-neutral ACDBE program and will meet all of the goal with race-neutral means, as shown below.

Non-Car Rental ACDBE Goal	7.7%
Race-Conscious Projection	0.0%
Race-Neutral Projection	7.7%

#### 2.4 Race Neutral Measures

49 CFR Part 23 requires that airports meet the maximum feasible portion of their overall ACDBE goals utilizing race-neutral means. Race-neutral participation includes any time that an ACDBE wins a contract through customary competitive procedures. Race-conscious methods are those that are focused specifically on assisting only ACDBEs, such as establishing a contract goal of ACDBE participation. Although the airport has not achieved its non-car rental participation goals in the past, the Airport will provide greater effort in executing the following race-neutral measures to help achieve the non-car rental ACDBE goal:

- Locating and identifying ACDBEs and other small businesses who may be interested in participating as concessionaires.
- Notifying ACDBEs of concession opportunities and encouraging them to compete, when appropriate.
- When practical, structuring concession activities so as to encourage and facilitate the participation of ACDBEs.
- Ensuring that competitors for concession opportunities are informed during pre-solicitation meetings about how the Airport's ACDBE program will affect the procurement process;
- Providing technical assistance to ACDBEs in overcoming limitations, such as obtaining bonding or financing.

#### ACDBE GOAL METHODOLOGY FOR CAR RENTAL CONCESSIONS FOR FFYS 2024-2026

The Airport annually has car rental concessionaire revenues greater than \$200,000. Because revenues exceed this amount, according to Part 23, the Airport must establish a goal for car rental ACDBE participation. The goal is intended to cover the three (3) year period for FFY 2024-2026. The following subsections outline the methodology used to determine the goal for non-car rental ACDBE participation.

#### 3.1 Current Car Rental Concessionaires

Current car rental concessionaires and their FFY 2022 revenues are listed in Table 5 below.

Table 5					
Concessionaire	FFY 2022	Contract	Contract		
concessionane	<b>Gross Revenue</b>	<b>Commencement Date</b>	<b>Termination Date</b>		
Avis Budget Car Rental, LLC	\$48,428,490	February 18, 2008	June 30, 2030		
DTG Operations, Inc.	\$12,051,274	February 19, 2008	June 30, 2030		
EAN, LLC dba Enterprise Rent a Car	\$50,634,582	February 19, 2008	June 30, 2030		
Fox Renta A Car, Inc.	\$7,332,855	February 19, 2008	June 30, 2030		
Hertz Corporation	\$26,470,400	February 19, 2008	June 30, 2030		
NOCAL Rentals, Inc. dba Payless Car	\$944,599	April 5, 2012	June 30, 2030		
Rental					
Sixt Rent a Car	\$8,150,607	January 31, 2013	June 30, 2030		

Source: San Jose Mineta International Airport's Car Rental Concessionaires' Contractor Agreements

Since the car rental concessionaires at the Airport has annually seen average revenues in excess of \$200,000 over the past three years, the Airport is required to establish a goal of ACDBE participation for car rental concessions.

#### 3.2 Step 1: Determination of Base Figure

The methodology used to determine a base figure of car ACDBE rental participation is to obtain the number of ready, willing and able ACDBE firms that provide car rental services or provide goods and services to car rental concessionaires and dividing that number by the total number of ready, willing and able firms in the market area. For the purpose of determining this goal, the market area is considered to be the State of California as car rental firms generally operate on a regional basis, shifting cars and resources among a region as needs dictate.

Table 6 below details the types of firms that are expected to be able to provide car rental sales and or goods and services to the Airport.

Table 6				
Type of Service	NAICS Code	ACDBE Firms	All Firms	
Motor vehicle supplies and new parts merchant wholesalers	424720	6	237	
Tire and tube merchant wholesalers	441110	0	1,943	
Motor vehicle parts (used) merchant wholesalers	441120	0	1,496	
Other miscellaneous durable goods merchant wholesalers	441310	0	3,292	
Petroleum and petroleum products merchant wholesalers (except bulk stations and terminals)	441320	1	2,262	
New car dealers	524210	2	14,354	
Used car dealers	811111	3	9,470	
Automotive parts and accessories stores	811112	0	215	
Tire dealers	811121	1	4,088	
Insurance agencies and brokerages	811122	0	691	
General automotive repair	811191	1	701	
Automotive exhaust system repair	811192	5	2,015	
Total		19	40,764	
Base Figure			0.05%	

#### 3.3 Step 2: Adjusting the Base Figure

After determining the base figure of ACDBE participation, the figure may be adjusted based upon local supporting evidence such as historic participation, disparity study information, and local availability of ACDBE firms.

#### **Historical ACDBE Participation**

Table 7 below shows the historical car rental ACDBE participation obtained by the Airport for the last three (3) federal fiscal years (FFY).

	Table 7	
Federal Fiscal Year	Car Rental ACDBE Goal	Car Rental ACDBE Participation
FFY 2020	3.64%	0.77%
FFY 2021	0.40%	0.72%
FFY 2022	0.40%	1.15%

Source: Overall ACDBE Triennial Goal Methodologies for FFY 2018-2020 and FFY 2021-2023 and Uniform Reports for FFY 2020-2022.

To arrive at an adjusted base figure, the airport added our Step 1 ACDBE Base Figure with our Step 2 Adjustment Figure (the median ACDBE participation) and divided by two (2) to get the average.

Car Rental ACDBE Base Figure	Car Rental Median ACDBE + Participation Within the Last Three (3) Years	÷ 2	=	Car Rental ACDBE Triennial Goal
(0.05%)	(0.77 %)			(0.4%)

#### **Disparity Studies**

The Airport has not conducted a Disparity Study nor are they aware of any relevant studies of a similar size and location. Therefore, no adjustment was made to the base figure based on disparity study data.

#### **Other Considerations**

The Airport is not aware of any other factors or adverse considerations that would have a material effect on ACDBE availability within the Airport marketplace or on ACDBE's ability to participate (meeting bonding, insurance and financial requirements) in the Airport's FAA-assisted contracting program. Therefore, no further consideration toward a goal adjustment was made. The Airport will continue to explore and consider all available evidence that materially would affect the opportunities for ACDBEs to form, grow, and compete in the Airport's concessionaire program.

#### 3.4 ACDBE TRIENNIAL GOAL FOR CAR RENTAL CONCESSIONS FFY 2024-2026

In accordance with the requirements of 49 CFR Part23, the Airport has established a Car Rental ACDBE Triennial Goal for FFY 2024-2026 of 0.4%.

The Airport must project the amount of the goal that will met with both race-conscious and race-neutral means. As the Airport has exceeded car-rental ACDBE goals in the past, it expects to meet the triennial goal with race-neutral means. Further, the Airport operates a strictly race-neutral ACDBE program all will meet all of the goal with race-neutral means, as shown below.

Car Rental ACDBE Goal	0.4%
Race-Conscious Projection	0.0%
Race-Neutral Projection	0.4%

#### 3.5 Race - Neutral Measures

49 CFR Part 23 requires that airports meet the maximum feasible portion of their overall ACDBE goals utilizing race-neutral means. Race-neutral participation includes any time that an ACDBE wins a contract through customary competitive procedures. Race-conscious methods are those that are focused specifically on assisting only ACDBEs, such as establishing a contract goal of ACDBE participation. The airport expects to solely utilize race neutral methods to achieve its car rental participation goals and does not expect to establish contract goals to achieve this goal. The underlying reason for the use of race-neutral means to achieve the goal is the market availability of ACDBE firms in the Airport's market area.

Some race-neutral methods the airport will utilize are listed below:

- Locating and identifying ACDBEs and other small businesses who may be interested in participating as concessionaires.
- Notifying ACDBEs of concession opportunities and encouraging them to compete, when appropriate.
- When practical, structuring concession activities so as to encourage and facilitate the participation of ACDBEs.
- Providing technical assistance to ACDBEs in overcoming limitations, such as obtaining bonding or financing.

#### 4 PUBLIC PARTICIPATION

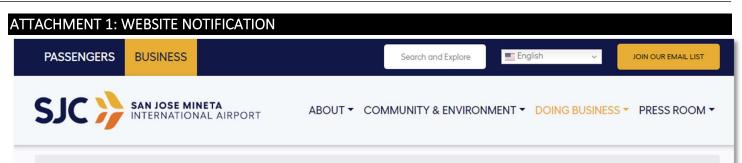
A Public Notice was issued on the Airport website (Attachment 1), publishing the Draft Proposed FAA Overall ACDBE Goal-Setting Methodology for FFY 2024-2026. The notice informed the public that the proposed goal and rationale were available for inspection at the Airport's principal office during business hours for 30 days following the date of the Public Notice and that the Airport would accept comments on the goal analysis for 30 days from the date of the Public Notice.

In accordance with Public Participation Regulatory Requirements of Title 49 CFR Part 26, minority, women, local business associations, and community organizations within the market area were contacted and provided an opportunity to review the triennial goal analysis and provide input. The Airport reached out to nine (9) local minority, women, and community business organizations to provide them information on the Airport's ACDBE program and specifically the Draft Proposed ACDBE Goal-Setting Methodology for FFY 2024-2026 and to solicit their comments. Each organization was contacted by both telephone and email. The email blast distributed is Attachment 2. The summary of all contact made in an attempt to receive input as part of this process can be found in Attachment 3. The Airport hosted a webinar for public comment on April 6, 2023, and showed a presentation outlining the methodology (Attachment 4). The Airport recorded the presentation which is available if the public would like to review the Triennial ACDBE Goal Methodology and attended their public meeting on May 8th to answer questions about the methodology.

The Airport received no comments from the public during the consultative process.

#### SJC >>> SAN JOSE MINETA INTERNATIONAL AIRPORT

Triennial ACDBE Goal Methodology for FFY 2024-2026



Home / Standards and Guidelines / Airport Concessions Disadvantaged Business Enterprise Program (ACDBE)

### Airport Concessions Disadvantaged Business Enterprise Program (ACDBE)

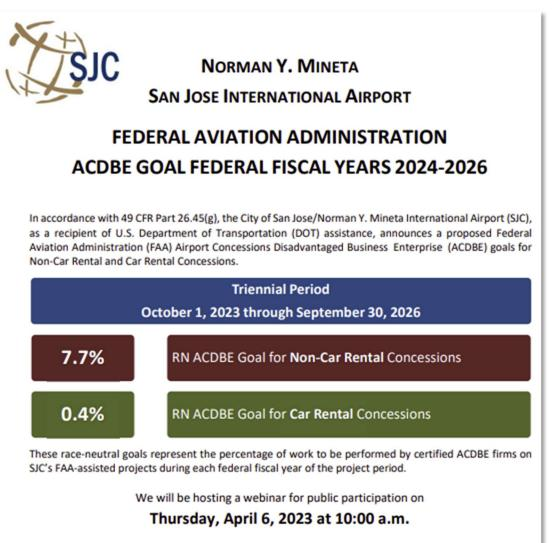
The San José Mineta International Airport is committed to a Program for the participation of Airport Concession Disadvantaged Business Enterprises (ACDBEs) in airport concession-related contracting opportunities in accordance with U.S. Department of Transportation, 49 Code of Federal Regulations Part 23.

#### Notice to Public: Posted March 7th, 2023

Federal Aviation Administration (FAA) Airport Concession Disadvantaged Business Enterprise (ACDBE) Goal Federal Fiscal Years 2024-2026

It is the policy of the City of San José (City) to ensure non-discrimination on the basis of race, color, sex, or national origin in the award and administration of its concession-related contracts. It is the intention of the City to create a level playing field on which ACDBEs can compete fairly for contracting opportunities related to the City's concession activities.

- Norman Y. Mineta San José Int'l Airport FFY 2015-2017 ACDBE Plan
- Norman Y. Mineta San José Int'I Airport FFY 2018-2020 ACDBE Plan
- Norman Y. Mineta San José Int'l Airport FFY 2021-2023 ACDBE Plan



The methodology used to determine the proposed goal will be available for public inspection for thirty (30) days from the date of this notice, Monday through Friday from 8:00 a.m. to 4:00 p.m. at the following location:

City of San Jose/ Norman Y. Mineta San Jose International Airport 1701 Airport Blvd. Ste B-1130 San José, CA 95110 Tel: (408) 392-3673

The U.S. DOT and SJC will accept comments on this proposed goal for 30 days from the date of this notice.

Written comments to the SJC DBE Liaison Officer, Christopher Hickey, may be sent to the address above and/or emailed to <u>Christopher.Hickey@sanjoseca.gov</u>. Written comments can also be sent directly to the FAA, DBE/ACDBE Compliance Specialist for the Western Pacific Region, P.O. Box 920078, Los Angeles, CA 90009-2007. Written comments at both locations will be accepted until April 7, 2023.

#### ATTACHMENT 2: SAMPLE E-BLAST



### ATTACHMENT 3: CONSULTATIVE PROCESS SUMMARY

Organization	Contact Efforts	Comments
Hispanic Chamber of Commerce of Sonoma County hccadmin@hcc-sc.org info@hispanicchambersc.com 707-575-3648	<ul> <li>Sent e-blasts on 3/21/23, 3/23/23, 3/30/23/23, 4/3/23, 4/5/23, 4/6/23</li> <li>3/29/23/23 called and left voicemail.</li> </ul>	None received.
Hispanic Chamber of Commerce Silicon Valley Dennis King 408-248-4800 dennisk@hccsv.org connie@sbdchc.org INFO@HCCSV.ORG	<ul> <li>Sent e-blasts on 3/21/23, 3/23/23, 3/30/23/23, 4/3/23, 4/5/23, 4/6/23</li> <li>3/29/23 attempted to call organization; number disconnected.</li> </ul>	None received.
North Bay Black Chamber of Commerce info@nbbcc.org 707-623-2701	<ul> <li>Sent e-blasts on 3/21/23, 3/23/23, 3/30/23/23, 4/3/23, 4/5/23, 4/6/23</li> <li>3/30/23 called and left voicemail.</li> </ul>	None received.
Sonoma Small Business Development Center 707-595-0060	<ul> <li>Sent e-blasts on 3/21/23, 3/23/23, 3/30/23/23, 4/3/23, 4/5/23, 4/6/23</li> <li>3/30/23 called and left voicemail.</li> </ul>	None received.
Napa Chamber of Commerce Travis Stanley, President & CEO travis@napachamber.com (707) 254-1146 (707) 226-7455	<ul> <li>Sent e-blasts on 3/21/23, 3/23/23, 3/30/23/23, 4/3/23, 4/5/23, 4/6/23</li> <li>3/30/23 called and spoke with a representative. Provided information on the goals, upcoming webinar, and where to find the public notice online.</li> </ul>	None received.
Solano County Black Chamber of Commerce Tamuri Richardson, President tamuri@solanoblackchamber.com info@solanoblackchamber.com 707-378-5301	<ul> <li>Sent e-blasts on 3/21/23, 3/23/23, 3/30/23/23, 4/3/23, 4/5/23, 4/6/23</li> <li>3/30/23 called and spoke with a representative. Provided information on the goals, upcoming webinar, and where to find the public notice online.</li> </ul>	None received.



Organization	Contact Efforts	Comments
Marin Small Business Development Center Miriam Karell, Director miriam@marinsbdc.org 415-482-1819	<ul> <li>Sent e-blasts on 3/21/23, 3/23/23, 3/30/23/23, 4/3/23, 4/5/23, 4/6/23</li> <li>3/30/23 called and spoke with a representative. Provided information on the goals, upcoming webinar, and where to find the public notice online.</li> </ul>	None received.
San Francisco Bay Area Hispanic Chamber of Commerce Two Embarcadero Center, 8th FL San Francisco, CA 94111 Evodio "Vo" Walle, President vo@h5c.org vo@sfbayhcc.com info@sfbayhcc.com 415-572-3568	<ul> <li>Sent e-blasts on 3/21/23, 3/23/23, 3/30/23/23, 4/3/23, 4/5/23, 4/6/23</li> <li>3/30/23 attempted to call organization; number disconnected.</li> </ul>	None received.
Hispanic Chamber of Commerce Alameda County info@achcc.org 415-572-3568 510-522-0414	<ul> <li>Sent e-blasts on 3/21/23, 3/23/23, 3/30/23/23, 4/3/23, 4/5/23, 4/6/23</li> <li>3/30/23 called and spoke with a representative. Representative confirmed they received the emails and notified Airport that this information was shared with their members. No additional information was requested by the representative.</li> </ul>	None received.
East Bay Small Business Development Center ebinfo@eastbaysbdc.org 510-516-4118 510-885-4806	<ul> <li>Sent e-blasts on 3/21/23, 3/23/23, 3/30/23/23, 4/3/23, 4/5/23, 4/6/23</li> <li>3/30/23 attempted to call organization; numbers posted online have been disconnected.</li> </ul>	None received.
Santa Clara & San Benito Counties Building & Construction Trades Council Josué Garcia Norene Sakazaki, Office Manager josue@scbtc.org norene@scbtc.org david@scbtc.org 408-265-7643	<ul> <li>Sent e-blasts on 3/21/23, 3/23/23, 3/30/23/23, 4/3/23, 4/5/23, 4/6/23</li> <li>3/30/23 called and left voicemail.</li> </ul>	None received.



Organization	Contact Efforts	Comments
Chinese American Chamber of Commerce Santa Clara Valley cacc_sc@yahoo.com 408-615-7300	<ul> <li>Sent e-blasts on 3/21/23, 3/23/23, 3/30/23/23, 4/3/23, 4/5/23, 4/6/23</li> <li>3/30/23 attempted to call organization; number posted online has been disconnected.</li> </ul>	None received.
Filipino American Chamber of Commerce of Silicon Valley info@filamchamber.org 408-283-0833	<ul> <li>Sent e-blasts on 3/21/23, 3/23/23, 3/30/23/23, 4/3/23, 4/5/23, 4/6/23</li> <li>3/30/23 attempted to call organization; number posted online has been disconnected.</li> </ul>	None received.
Hispanic Chamber of Alameda County info@achcc.org 415-572-3568 510-536-4477	<ul> <li>Sent e-blasts on 3/21/23, 3/23/23, 3/30/23/23, 4/3/23, 4/5/23, 4/6/23</li> <li>3/30/23 attempted to call organization; unable to leave voicemail due to full voicemail.</li> </ul>	None received.
Silicon Valley Minority Business Consortium Walter Wilson walter@minoritybusinessconsortium.com REGINALD SWILLEY swilley@minoritybusinessconsortium.com 408-660-9171	<ul> <li>Sent e-blasts on 3/21/23, 3/23/23, 3/30/23/23, 4/3/23, 4/5/23, 4/6/23</li> <li>3/30/23 attempted to call organization; unable to leave voicemail due to full voicemail.</li> </ul>	None received.
San Jose MBDA Business Center Paula Tran Raymond Au Yeong Tony Tang ptran@sanjosembdacenter.com; rauyeong@sanjosembdacenter.com ttang@sanjosembdacenter.com 408-998-8058 x 139 408-998-8058 x 137	<ul> <li>Sent e-blasts on 3/21/23, 3/23/23, 3/30/23/23, 4/3/23, 4/5/23, 4/6/23</li> <li>3/30/23 called and spoke with a representative. Provided information on the goals, upcoming webinar, and where to find the public notice online.</li> </ul>	None received.
National Association of Women Business Owners Silicon Valley info@nawbo-sv.org 408-657-7190	<ul> <li>Sent e-blasts on 3/21/23, 3/23/23, 3/30/23/23, 4/3/23, 4/5/23, 4/6/23</li> <li>3/30/23 called and spoke with a representative. Provided information on the goals, upcoming webinar, and where to find the public notice online.</li> </ul>	None received.



Organization	Contact Efforts	Comments
Oakland African American Chamber of Commerce communityengagement@oaacc.org office@oaacc.org 510-268-1600	<ul> <li>Sent e-blasts on 3/21/23, 3/23/23, 3/30/23/23, 4/3/23, 4/5/23, 4/6/23</li> <li>3/30/23 called and left voicemail.</li> </ul>	None received.
Silicon Valley Vietnamese American Chamber of Commerce Nancy Kieu Nga Avila info@svvacoc.org knavila@svvacoc.org 408-673-7181 408-658-7785	<ul> <li>Sent e-blasts on 3/21/23, 3/23/23, 3/30/23/23, 4/3/23, 4/5/23, 4/6/23</li> <li>3/30/23 called and spoke with a representative. Provided information on the goals, upcoming webinar, and where to find the public notice online.</li> </ul>	None received.
The Silicon Valley Black Chamber of Commerce Carl Davis pres@blackchamber.com info@blackchamber.com 408-288-8806	<ul> <li>Sent e-blasts on 3/21/23, 3/23/23, 3/30/23/23, 4/3/23, 4/5/23, 4/6/23</li> <li>3/30/23 called and left voicemail.</li> </ul>	None received.

#### **ATTTACHMENT 4: WEBINAR PRESENTATION**

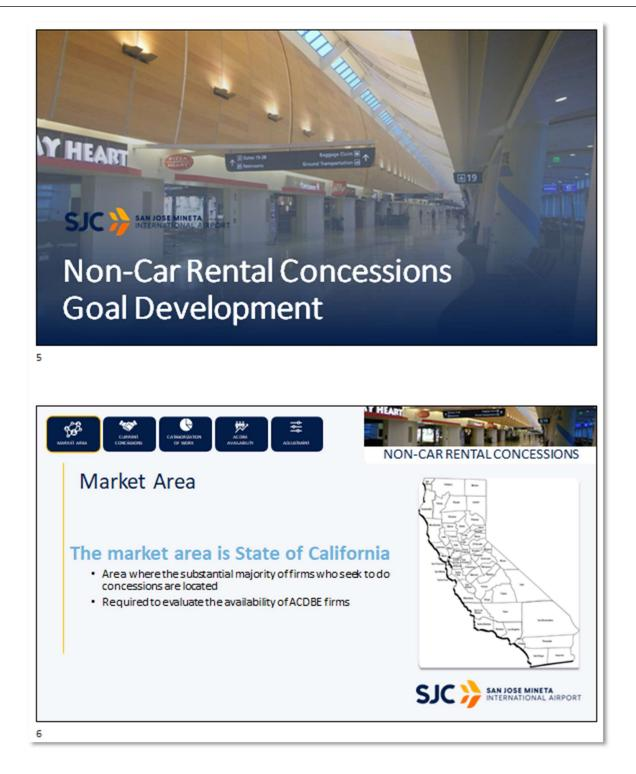


Adjustment

- > Non-Car Rental Concessions Goal
- > Car Rental Concessions Goal
- > Next Steps







Non-Car Rental Concessionaire Host (Food and Boverage)	Gross Receipts for			
AMS SIC Joint Venture With JR Lester WDFG NA (World Duty Prec Goods) SSP America Inc. (Food and Beverage) PRI Provenzano Resources Alclear ALD Development Corp Drop Water Clear Channel Advertising Certified Folder ReadyCARD Smarte Carte-Luggage Carts Smarte Carte-Luggage Chais Bank of America Commpass Group USA, Inc DBA Canteen	FFY2022 \$23,511,466 \$17,464,489 \$418,166 \$10,826,080 \$336,983 \$12,530,060 \$3,664,275 \$12,700 \$7,014,870 \$47,413 \$13,633 \$242,641 \$140,077 \$0 \$61,928			ere are 19 al concessions
Prepango, LLC SecurityPoint Media, LLC Elevate WSE E0781	\$7,481 \$162,000 <b>\$76,654,262</b>		SJ	
	₩ =	M HE		
	ACOBI MILABUTY ADJUSTININT	<b>R</b> . 1		R RENTAL CONCESSIO
Categorization o	ACCARE ACCARENT If Work Projection of Gr	ross Receipts ji by Co	NON-CA	
Categorization o           NAICS         Concessionaire Type           451212         News dealers and newsstands	ACCREM ACCREMENT	ross Receipts % by Co 24-2026 \$19,611,091	NON-CA	R RENTAL CONCESSIO
Categorization o           NAICS         Concessionaire Type           451212         News dealers and newsstands           453220         Gift, novelty, and souvenir stores	ACCREM ACCREMENT	ross Receipts  6 by Co 24-2026 \$19,611,091 \$18,609,753	Akt NON-CA Non-CA Non-CA Non-CA	R RENTAL CONCESSIO
Categorization o           NAICS         Concessionaire Type           451212         News dealers and newsstands	ACCARE ACCARENTY ACCOUNTED	ross Receipts % by Co 24-2026 \$19,611,091	NON-CA	R RENTAL CONCESSIO
Name         Concessionalire Type           451212         News dealers and newsstands           453220         Gift, novelty, and souvenir stores           454210         Vending machine operators           488119         Other airport operations           488190         Other support activities for air transp	Access Access Access of Work Projection of Gr for FFY 202	0055 Receipts & by Co 24-2026 \$19,611,091 \$18,609,753 \$304,806 \$19,945,519 \$19,945,519	NON-CA	R RENTAL CONCESSIO
Concessionaire Type Code Concessionaire Type 451212 News dealers and newsstands 453220 Gift, novelty, and souvenir stores 454210 Vending machine operators 458119 Other support activities for air transp 541850 Outdoor advertising	Addatation f Work Projection of Gr for FFY 202	ross Receipts & by Co 242026 \$19,611,091 \$18,609,733 \$304,806 \$19,945,519 \$19,945,519 \$22,332,730	NON-CA	R RENTAL CONCESSIO
NAME         CONCERNING         OF MOX         AV           Categorization o           NAICS         Concessionaire Type           451212         News dealers and newsstands           453220         Gilft, novelty, and souvenir stores           454210         Vending machine operators           458119         Other airport operations           488190         Other support activities for air transp           541850         Outdoor advertising           541890         Other services related to advertising	Access Access of Work Projection of Gr for FFY 202 portation	005 Receipts % by Co 24-2026 \$19,611,091 \$18,609,753 \$304,806 \$19,945,519 \$19,945,519 \$22,332,730 \$515,748	NON-CA ncessionaire nye 7.7% 7.3% 0.1% 7.8% 8.7% 0.2%	R RENTAL CONCESSIO
Concessionaire Type Code Concessionaire Type 451212 News dealers and newsstands 453220 Gift, novelty, and souvenir stores 454210 Vending machine operators 458119 Other support activities for air transp 541850 Outdoor advertising	Access Access of Work Projection of Gr for FFY 202	ross Receipts & by Co 242026 \$19,611,091 \$18,609,733 \$304,806 \$19,945,519 \$19,945,519 \$22,332,730	2.1% 2.2% 2.2% 2.2% 2.2% 2.2% 2.2%	R RENTAL CONCESSIO
Name         Concessionaire Type           Categorization o           Naics         Concessionaire Type           451212         News dealers and newsstands           453220         Gift, novelty, and souvenir stores           454210         Vending machine operators           458119         Other airport operations           488190         Other support activities for air transp           541850         Outhor solvertising           541850         Other services related to advertising           722310         Food service contractors	Access Access Access of Work Projection of Gr for FFY 202 portation	0015 Roccipts 36 by Co 24-2026 519,611,091 518,609,753 5304,806 519,945,519 519,945,519 522,332,730 5315,748 530,902,490	2.1% 2.2% 2.2% 2.2% 2.2% 2.2% 2.2%	R RENTAL CONCESSIO
Name         Concessionaire Type           Additional         Conceseconaire Contractors           T22210	Access Ac	005 Receipts & by Co 24-2026 \$19,611,091 \$18,609,753 \$304,806 \$19,945,519 \$22,332,730 \$515,748 \$30,902,490 \$11,833,093 \$11,833,093 \$11,833,093 \$11,833,093	NON-CA NON-CA NON-CA 7.7% 7.3% 0.1% 7.8% 8.7% 0.2% 12.1% 4.6% 12.5% 6.4%	13 NAICS Codes were found to b applicable to the scope of the nor car rental
Name         Concessionaire Type           Addition         Concessionaire Type           451212         News dealers and newsstands           453220         Gift, novelty, and souvenir stores           454210         Vending machine operators           458190         Other support activities for air transp           541850         Outdoor advertising           541850         Other services related to advertising           722310         Food service contractors           722410         Drinking places (akoholic beverages)           722511         Full service restaurants	Access Ac	003 Receipts & by Co 24-2026 \$19,611,091 \$18,609,733 \$304,806 \$19,945,519 \$19,945,519 \$19,945,519 \$22,332,730 \$515,748 \$30,902,490 \$11,833,093 \$32,111,375	NON-CA NON-CA NON-CA 7.7% 7.3% 0.1% 7.8% 8.7% 0.2% 12.1% 4.6% 12.5% 6.4%	R RENTAL CONCESSIO

	BE Availability		om the		NON-C		TALCONC	233101
	Total ACDBEs in the marke California Unified Certifica Number of Ready, Willi		om the					
Σ	California Unified Certifica Number of Ready, Willi		om the					
Σ	California Unified Certifica Number of Ready, Willi		rom the					
Σ				ICP)	Cate	gorizatio	n of Work	
2		ng, an	d Able	ACDBEs	x Weigh	ting _	ACDB	E
	Number of All A	vailab	le Firms	5	^ Туре		Base Fig	ure
	2020 U.S. Census	Bureau	County					
	Business Pattern	Databas	e					
					-		SAN JOSE M	INETA
						JC 🄀	INTERNATIO	
					-		-	
					HEAR	1		
			duniteri			AR REN		ESSION
						AR REN	TALCONC	ESSION
ARSA CO	uktenti of work availability					AR RENT	TALCONC	ESSION
ARSA CO						AR REN	TALCONC	ESSION
ACD	uktenti of work availability	ACOBE	aaa haled	ACDBE Relative Availability	NON-C	Adjusted Base		ESSION
ACD	BE Availability		aaa toora	ACDBE Relative	NON-C			ESSION
ACD NAICS CO	BE Availability	ACDBE	All Firms	ACDBE Relative Availability	NON-C	Adjusted Base Figure		ESSION
	BE Availability Concessionaire Type News dealers and newsstands	ACDBE 38	All Firms	ACDBE Relative Availability 48.1%	Weighting % 7.7%	Adjusted Base Figure 3.7%		ESSION
AGEA CO ACD NAICS Cor 451212 453220	Concessionaire Type     Concessionaire Type     News dealers and newsstands     Gift, novelty, and souvenir stores     Vending machine operators     Other airport operations	ACDBE 38	All Firms 79 2,042	ACDBE Relative Availability 48.1% 3.6%	NON-C	Adjusted Base Figure 3.7% 0.3%		ESSION
ACD NAICS Cor 451212 453220 454210	Accelete Concessionaire Type     Noves dealers and newsstands     Gift, novelty, and souvenir stores     Vending machine operators     Other airport operations     Other support activities for air	ACDBE 38	All Firms 79 2,042 239	ACOBE Relative Availability 48.1% 3.6% 3.3%	Weighting 8 7.7% 7.3% 0.1%	Adjusted Base Figure 3.7% 0.3% 0.0%		ESSION
ACD ACD NAICS Coc 451212 453220 454210 458119 488190	Concessionaire Type     Concessionaire Type     News dealers and newsstands     Gift, novelty, and souvenir stores     Vending machine operations     Other airport operations     Other airport activities for air     transportation	ACDBE 38	All Firms 79 2,042 239 185 432	ACDBE Relative Availability 48.1% 3.6% 3.3% 2.2% 0.2%	NON-C	Adjusted Base Figure 3.7% 0.3% 0.0% 0.2% 0.0%		ESSION
ACD ACD NAICS CO 451212 453220 454210 454210 458319 4583190 541850	Concessionaire Type     News dealers and newsstands     Gift, novelage and newsstands     Gift, novelage and newsstands     Other airport operations     Other support activities for air     transport advertising	ACDBE 38	All Firms 79 2,042 239 185 432 277	ACOBE Relative Availability 48.1% 3.6% 3.3% 2.2% 0.2% 2.5%	Weighting 8 7.7% 7.3% 0.1% 7.8% 7.8% 8.7%	Adjusted Base Figure 3.7% 0.3% 0.2% 0.2% 0.0% 0.2%		ESSION
ACD NAICS Coo 451212 453220 454210 488119 488190 541850 541850	Acceleter Concessionaire Type     Acceleter	ACDBE 38 73 8 4 1 7 7 7	All Firms 79 2,042 239 185 432 277 782	ACOBE Relative Availability 48.1% 3.6% 3.3% 2.2% 0.2% 0.2% 0.5%	Weighting 8 7.7% 7.3% 0.1% 7.8% 7.8% 8.7% 0.2%	Adjusted Base Figure 3.7% 0.3% 0.0% 0.2% 0.0% 0.2% 0.0%		ESSION
ACD NAICS Cor 451212 453220 454210 488119 488190 541850 541850 722310	Alexandre Conception of Acceleration     Acceleration     Acceleration     Acceleration     Concessionaire Type     News dealers and newsstands     Gift, novelity, and souvenir stores     Vending machine operations     Other airport operations     Other support activities for air     transportation     Outdoor advertising     Other support activities	ACDBE 38 73 8 4 1 7 7 7 44	All Firms 79 2,042 239 185 432 277 782 2,504	ACDBE Relative Availability 48.1% 3.6% 3.3% 2.2% 0.2% 0.2% 0.2% 0.9% 1.8%	Veighting X 7.7% 7.3% 0.1% 7.8% 7.8% 8.7% 0.2% 12.1%	Adjusted Base Figure 3.7% 0.3% 0.2% 0.2% 0.0% 0.2%		ESSION
ACD NAICS Coc 451212 453220 454210 454210 488119 488190 541850 541850 541850 541850 541850 541850	Accession     Accession	ACD8E 38 73 8 4 1 7 7 7 44 18	All Firms 79 2,042 239 185 432 2,77 782 2,504 3,166	ACDBE Relative Availability 48.1% 3.6% 3.3% 2.2% 0.2% 2.5% 0.2% 2.5% 0.9% 1.8% 0.6%	NON-C weighting % 7.7% 7.3% 0.1% 7.8% 8.7% 0.2% 12.1% 4.6%	Adjusted Base Figure 3.7% 0.3% 0.2% 0.2% 0.2% 0.2% 0.2% 0.2% 0.2%		ESSION
ACD NAICS Co 451212 453220 454210 454210 454210 454210 541850 541850 541850 541850 541850 722310 722410 722511	Accelete Accelete	ACOBE 38 73 8 4 1 7 7 7 4 4 18 47	All Firms 79 2,042 239 186 432 277 782 2,504 3,166 31,036	ACOBE Relative Availability 48.1% 3.6% 3.3% 2.2% 0.2% 2.5% 0.9% 1.8% 0.6% 0.6%	Weighting * 7.7% 7.3% 0.1% 7.8% 7.8% 8.7% 0.2% 12.1% 4.6% 12.5%	Adjusted Base Figure 3.7% 0.3% 0.2% 0.2% 0.0% 0.2% 0.0% 0.2% 0.0%		ESSION
ACD NAICS Coo 451212 453220 454210 488119 488190 541850 541850 541850 722310 722511 722513	Alternation     Accele     A	ACDBE 38 38 4 1 7 7 7 44 8 47 67	All Firms 79 2,042 239 185 432 277 782 2,504 3,105 31,035 31,771	ACOBE Relative Availability 48.1% 3.6% 3.3% 2.2% 0.2% 0.2% 0.5% 0.5% 0.2%	NON-C	Adjusted Base Figure 3.7% 0.3% 0.2% 0.2% 0.0% 0.2% 0.0% 0.2% 0.0% 0.0		ESSION
ACD NAICS Con 451212 453220 454210 488119 488190 541850 541890 722310 722513 722515	Alternation     Accele     A	ACOBE 38 73 8 4 1 7 7 44 18 47 67 32	All Firms 79 2,042 239 185 432 277 782 2,504 3,105 31,036 31,771 11,707	ACDBE Relative Availability 48.1% 3.6% 3.3% 2.2% 0.2% 0.2% 0.2% 0.5% 0.5% 0.5% 0.2% 0.5% 0.2% 0.3%	NON-C	Adjusted Base Figure 3.7% 0.3% 0.2% 0.2% 0.0% 0.2% 0.0% 0.2% 0.0% 0.0		ESSION
ACD NAICS Con 451212 453220 454210 488119 488190 541850 541890 722310 722513 722515	Alternation     Accele     A	ACDBE 38 38 4 1 7 7 7 44 8 47 67	All Firms 79 2,042 239 185 432 277 782 2,504 3,105 31,035 31,771	ACDBE Relative Availability 48.1% 3.6% 3.3% 0.2% 0.2% 0.5% 0.5% 0.2% 0.2% 0.2% 0.2% 0.2% 0.3%	NON-C Weighting % 7.7% 7.3% 0.1% 7.8% 7.8% 8.7% 0.2% 12.1% 4.6% 12.5% 6.4% 19.5% 5.3%	Adjusted Base Figure 3.7% 0.3% 0.0% 0.2% 0.0% 0.2% 0.0% 0.0% 0.0% 0.0		ESSION
ACD NAICS Con 451212 453220 454210 488119 488190 541850 541890 722310 722513 722515	Alternation     Accele     A	ACOBE 38 73 8 4 1 7 7 44 18 47 67 32	All Firms 79 2,042 239 185 432 277 782 2,504 3,105 31,036 31,771 11,707	ACDBE Relative Availability 48.1% 3.6% 3.3% 0.2% 0.2% 0.5% 0.5% 0.2% 0.2% 0.2% 0.2% 0.2% 0.3%	NON-C	Adjusted Base Figure 3.7% 0.3% 0.2% 0.2% 0.2% 0.2% 0.2% 0.2% 0.2% 0.2		
ACD NAICS Con 451212 453220 454210 488119 488190 541850 541890 722310 722513 722515	Alternation     Accele     A	ACOBE 38 73 8 4 1 7 7 44 18 47 67 32	All Firms 79 2,042 239 185 432 277 782 2,504 3,105 31,036 31,771 11,707	ACDBE Relative Availability 48.1% 3.6% 3.3% 0.2% 0.2% 0.5% 0.5% 0.2% 0.2% 0.2% 0.2% 0.2% 0.3%	NON-C	Adjusted Base Figure 3.7% 0.3% 0.2% 0.2% 0.2% 0.2% 0.2% 0.2% 0.2% 0.2	SAN JOSE M	IINETA
ACD NAICS Con 451212 453220 454210 488119 488190 541850 541890 722310 722513 722515	Alternation     Accele     A	ACOBE 38 73 8 4 1 7 7 44 18 47 67 32	All Firms 79 2,042 239 185 432 277 782 2,504 3,105 31,036 31,771 11,707	ACDBE Relative Availability 48.1% 3.6% 3.3% 0.2% 0.2% 0.5% 0.5% 0.2% 0.2% 0.2% 0.2% 0.2% 0.3%	NON-C	Adjusted Base Figure 3.7% 0.3% 0.0% 0.2% 0.0% 0.2% 0.0% 0.0% 0.0% 0.0		IINETA





